
FREE Barn Buddy Credits!



This is what you have all been asking for. FREE CREDITS. Well, I have dug and dug around the internet and tutorials and cheat guides. Guess what??

I FOUND 'EM!

What you need to do is sign up for a free proxy service. <u>http://hotspotshield.com/</u>

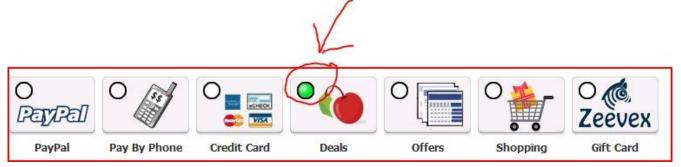
This will allow you access to the deals and offers screen if you are not in the United States.

Third, login to your Barn Buddy account. You will now see a header like this at the top of your account.



Click on the Earn Credits button.

Scroll down and you will find this under more payment options.



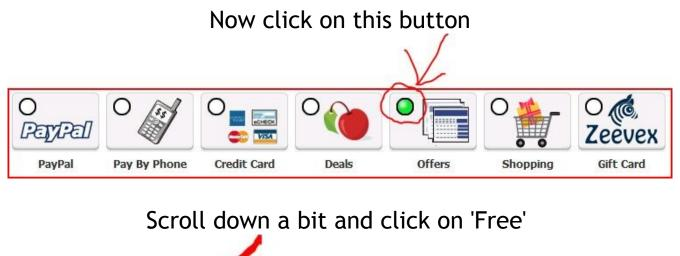
Click on the deals button.

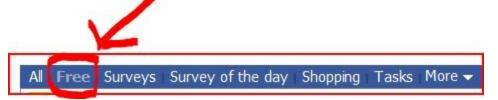
You will find this a third of the way down the page.



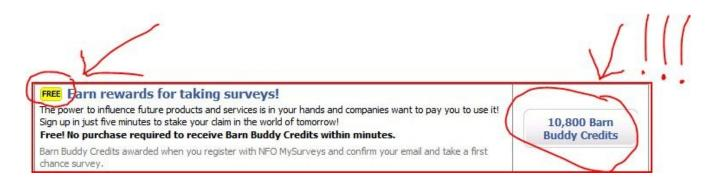
That is the first way to get free credits.

BUT WAIT!... There's more...





Now you will see a page of surveys you can take to earn free credits.



Some are easier to fill out, some take a little longer, but you will get more free credits!

So there you have it. All you ever need to know about barn buddy.

-Shawn, your Barn Buddy

P.S. If you are not a member of our FaceBook Group yet, sign up <u>HERE</u>.